



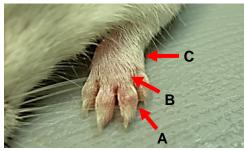
For more information about the mouse arthritis models, please contact Chondrex, Inc. at support@chondrex.com. Observe three joint types for scoring:

- A: Interphalangeal joint
- B: Metacarpophalangeal joint
- C: Carpal and tarsal joint

Front Paws







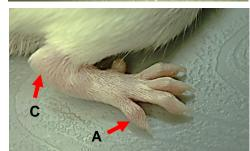



Hind Paws













Score 0

Normal

Score 1

One joint type (A, B, or C) has redness and swelling



Two joint types (A, B, and C) have redness and swelling

Score 3

All three joint types have redness and swelling

Score 4

Maximum redness and swelling of the entire paw leads to disappearance of anatomical definition